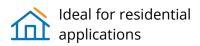
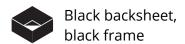
SPR-P6-XXX-BLK

# **PERFORMANCE 6** SOLAR PANEL

395-415 W | Up to 21.1% Efficient





### **Enhanced Power Density**

With high efficiency, LID-resistant solar cells (G12, 210mm), a lower temperature coefficient, and front-side conductive wires that support increased current collection, SunPower Performance panels are uniquely engineered to deliver more lifetime energy over standard solar panels.

#### **Proven Reliability**

A proprietary shingled-cell design maximises durability in all types of weather conditions—including reinforced cell connections that withstand the stresses of daily temperature swings, redundant electrical paths that alleviate the impact of cell cracks, and an advanced electrical architecture that is more resilient to the effects of shade and mitigates hot-spot formation.



## **SunPower Complete Confidence Warranty**

Each SunPower Performance panel is manufactured with the absolute confidence to deliver more energy and greater reliability over time—and backed by one of the industry's most comprehensive warranties.

Product and power coverage 25 / 25 Years
Year 1 minimum warranted output 98.0%
Maximum annual degradation 0.45%

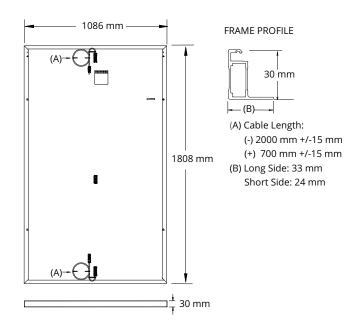


#### **Performance 6** POWER: 395-415 W | EFFICIENCY: Up to 21.1%

Electrical Data					
	SPR-P6-415-BLK	SPR-P6-410-BLK	SPR-P6-405-BLK	SPR-P6-400-BLK	SPR-P6-395-BLK
Nominal Power (Pnom) <sup>1</sup>	415 W	410 W	405 W	400 W	395 W
Power Tolerance	+3/0%	+3/0%	+3/0%	+3/0%	+3/0%
Panel Efficiency	21.1%	20.9%	20.6%	20.4%	20.1%
Rated Voltage (Vmpp)	30.2 V	29.9 V	29.6 V	29.3 V	29.0 V
Rated Current (Impp)	13.76 A	13.73 A	13.70 A	13.67 A	13.64 A
Open-Circuit Voltage (Voc) (+/-5%)	36.7 V	36.4 V	36.2 V	36.0 V	35.8 V
Short-Circuit Current (Isc) (+/-5%)	14.39 A	14.38 A	14.37 A	14.36 A	14.35 A
Maximum System Voltage			1000 V IEC		
Maximum Series Fuse			25 A		
Power Temp. Coef.			-0.34% / ° C		
Voltage Temp. Coef.			-0.27% / ° C		
Current Temp. Coef.			0.04% / ° C		

Operating Condition And Mechanical Data			
Temperature	−40°C to +85°C		
Impact Resistance	25 mm diameter hail at 23 m/s		
Solar Cells	Monocrystalline PERC		
Glass	3.2 mm, Heat Strengthened Glass		
Junction Box	IP-68, 3 bypass diodes		
Connector	Stäubli MC4		
Weight	21.0 kg		
Max. Load <sup>2</sup>	Wind: 2400 Pa, 244 kg/m <sup>2</sup> front & back		
IVIAA. LUAU	Snow: 5400 Pa, 550 kg/m <sup>2</sup> front		
Frame	ne Black anodized aluminum alloy		

Tests And Certifications (Pending)			
Standard Tests	IEC 61215, IEC 61730		
Fire Rating	Class C (IEC 61730)		
Quality Certs	ISO 9001:2015, ISO 14001:2015		
EHS Compliance	ISO 45001-2018, Recycling Scheme		
Ammonia Test	IEC 62716		
Dust and Sand	IEC 60068-2-68		
Salt Spray Test	IEC 61701 (maximum severity)		
PID Test	IEC 62804		





Please read the safety and installation instructions. Visit www.sunpower.maxeon.com/int/PVInstallGuideIEC Paper version can be requested through techsupport.ROW@maxeon.com

2 As per IEC 61215-2016 tested and certified.



<sup>1</sup> Standard Test Conditions (1000 W/m² irradiance, AM 1.5, 25° C). NREL calibration Standard: SOMS current, LACCS FF and Voltage.